

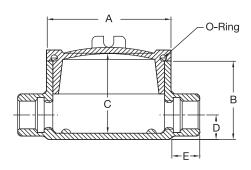
Enclosure Options

Type E3 Explosion Resistant Terminal Box Options

Available on HDC and HDM cartridge heaters 1/2" diameter and larger.

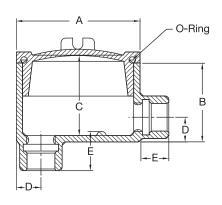
NEMA 4/7 electrical enclosures provide protection from contaminants, moisture, and hazardous conditions. These housings are screwed onto a heater with a single or double ended Brass or Stainless Steel fitting.

- ➤ A threaded fitting mounting termination must be specified. See pages 2-50 and 2-51.
- ➤ Other terminal box configurations available upon request.



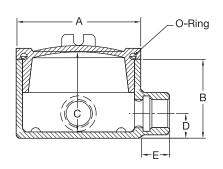


Housing E3C Dimensions							
Heater Diameter(s)	Hub Size NPT	"A" (in)	"B" (in)	"C" (in)	"D" (in)	"E" (in)	
1/2 & 5/8	1/2-14	2-1/2	2-1/4	2-3/16	5/8	7/8	
3/4	3/4-14	2-1/2	2	2	3/4	7/8	
1	1-11½	3-1/2	2-5/16	2-3/16	7/8	1	





Housing E3D Dimensions							
Heater	Hub Size NPT	"A"	"B"	"C"	"D"	"E"	
Diameter(s)	INPI	(in)	(in)	(in)	(in)	(in)	
1/2 & 5/8	1/2-14	2-1/2	2-1/4	2-3/16	5/8	7/8	
3/4	3/4-14	2-1/2	2-1/2	2-7/16	3/4	7/8	
1	1-11½	3-1/2	2-5/16	2-3/16	7/8	1	





Housing E3L Dimensions								
	Heater Diameter(s)	Hub Size NPT	"A" (in)	"B" (in)	"C" (in)	"D" (in)	"E" (in)	
	Diameter (5)	INFI	(111)	(111)	(111)	(111)	(111)	
	1/2 & 5/8	1/2-14	2-1/2	2-1/4	2-3/16	5/8	7/8	
	3/4	3/4-14	2-1/2	2-1/2	2-7/16	3/4	7/8	
	1	1-11½	3-1/2	2-5/16	2-3/16	7/8	1	

Explosion resistant terminal housings are intended to provide containment of an explosion in the enclosure only. No portion of the heater assembly outside the enclosure is covered under this NEMA rating. Abnormal use of a heater which results in excessive temperature can create hazardous conditions such as a fire. Never perform any type of service nor remove the housing cover prior to disconnecting all electrical power to the heater.